# MCG\* series Stop / Lift / Push

#### **TWIN-GUIDE CYLINDER**







#### Several uses

• S-Stopper cylinder: Takes very high lateral loadings as such can stop

very wide and heavy objects.

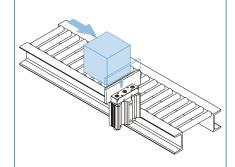
• L-Lift cylinder: Large bearing area enables heavy off-set loads to

be applied.

• P-Pusher cylinder: Long strokes available with extremely rigid

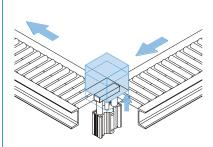
guidance, precise movement of load is possible.





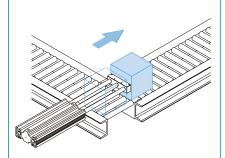
Tough type of stopping a large-load work carrier at a fixed point, and for the straggle of a number of work carriers, etc.

## Lift cylinder



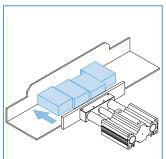
Special design which stands the large one-sided load. Lifts the work carrier at a fixed point not changing the posture.

## Pusher cylinder



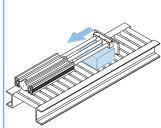
Long strokes available, the highly precise pushing work transfers and places a work carrier and changes the direction.

## **Multi-Purpose**



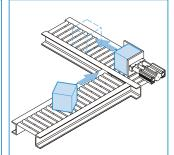
## **Arranges in line**

Can move loads into a parallel position from different start points.



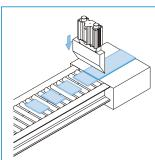
#### **Draws** in

Can move high loads consistently on the inward stroke of the cylinder.



### **Corrects misalignment**

Repositions uneven loads.



#### **Cuts sheets**

Can be use as the power source for cutting sheets on a shearing machine.

